MATRIX POOL SYSTEMS® The Shape of Innovation<sup>™</sup>

alan Kanada Kanada Kanada Kanada Kanada Kanada

Interior Finishes™ Collection



www.MatrixPoolSystems.com



Using your device, open your camera, hold it over the QR code, and follow the link.



An enhanced content experience awaits on every page!

#### **TABLE OF CONTENTS**

## Interior Pool Finishes" Collection

One of the most important features of your pool is it's interior surface, which is why we offer finishes that provide upscale beauty and peace of mind for years to come. **Our Interior Finishes™ are soft to the touch**, resistant to ultraviolet rays and bacterial growth, and custom-manufactured for an exact fit. They are also far easier to clean than other surfaces, meaning less time working on your pool, and more time swimming in it!

Style & Color Selection Guide
Perfect Seam® Technology
Bead Color Examples4
Pearluster™ Interior Finishes5
Medallion Embossed Borderless
NEW Patterns
Classic Collection
Geometric Collection 17 - 21
Contemporary Collection 22 - 30
Renew, Refresh, Remodel 31
Interior Finish Lineup Overview
Borderless Patterns & Impressions
Warranty Information Back Cover



Some of the pool pictures and videos in this brochure have been computer generated. Pool shapes and features may not be 100% accurate. The interior finishes have been enhanced to give the viewer a general feel of how a chosen pattern may look in the pool.

#### **STYLE & COLOR SELECTION GUIDE**

## **Your Decor Options**



#### Classic: pages 13 - 16

The classic design originated from the European culture. The Greek and the Roman are the main inspirations of the classic design. Very elegant and ornate, the classic design never goes out of style!



#### Geometric: pages 17 - 21

A geometric pattern is linear, consisting of geometric figures, such as triangles, rectangles, circles and squares. Geometric patterns are found in many places, including art and architecture, and they tend to be symmetrical. This creates a very clean, simple and sophisticated look.

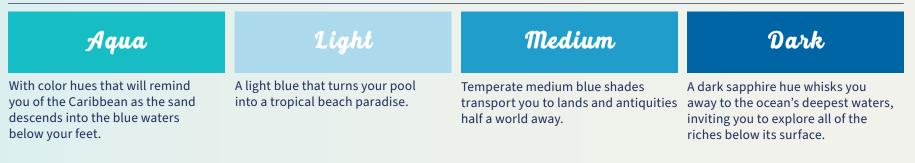


#### Contemporary: pages 22 - 30

Contemporary design is rooted in the moment as in this moment, the here and now. Smooth flowing profiles instead of ornamentation. A strong emphasis on line and form — two essentials of good design — gives contemporary style its energy.

## Water Color

Look for our water color guide below each pattern



**NOTE:** This Water Color Guide is designed to give you an indication of the waters hue based on the interior finish you desire. However, the hue is subjective due to natural sunlight and the surrounding landscape which will affect the water color. Consult your dealer to choose the interior pool finish that will give you the results you are looking for.



#### Perfection is improving something until it is as flawless as possible.

We have invested in state-of-the-art manufacturing equipment and combined it with time tested sealing methods. This allows us to make an interior pool finish that is as flawless as possible with seams that are less noticeable, strong and water tight!

Our Interior Pool Finishes<sup>™</sup> are the finest made in the market today.




## **Bead Color**

Each of our interior finishes has a bead color companion. For your convenience we've noted bead colors next to each pattern.



# PEARLUSTER<sup>™</sup> INTERIOR POOL FINISHES<sup>™</sup>

**Peopluster**<sup>™</sup> is an additional topcoat that gives your pools interior finish a mother-of-pearl luminance that actually shimmers as it basks in the sun's light. This is the latest in interior pool finish technology. We have 3 Pearluster<sup>™</sup> Interior Finishes<sup>™</sup> for you to choose from. All beautifully designed for your swimming pleasure.



#### **MEDALLION EMBOSSED BORDERLESS**

# Inbroducing Medallion Embossed Borderless

An enhanced printed emboased experience

33/33 mil

#### **MEDALLION EMBOSSED BORDERLESS**

Manufactured with a new, unique process, Medallion Embossed Borderless brings a handmade look throughout the pool. Each medallion features a hand painted look, creating a custom-made appearance throughout the entire pool.






Thicker Double Material Top Finish

Large Scale Repeat Enhanced Printed All-Over Texture Unique New Process



Video contains digitally enhanced content. Hold camera here ▼



2.54

Video contains digitally enhanced content. Hold camera here 🔻 (ทยพ **Gothic Gem | Azure Mosaic** 20/20 • 27/20 • 27/27 Mil | Gray Bead

Video contains digitally enhanced content. Hold camera here 💌







Amalfi | White Diffusion 20/20 • 27/20 • 27/27 Mil | Black Bead

Video contains digitally enhanced content. Hold camera here 💌





Salta Borderless 27/27 Mil | Blue Bead

#### 12

#### Video contains digitally enhanced content. Hold camera here ▼




# Classic

The classic design originated from the European culture. The Greek and the Roman are the main inspirations of the classic design. Very elegant and ornate, the classic design never goes out of style!



**Rialto | Blue Diffusion** 27/20 • 27/27 Mil | Black Bead











Sandstone Borderless 27/27 Mil | Gray Bead

15



**Bayview Slate | White Diffusion** 20/20 • 27/20 • 27/27 Mil | White Bead Video contains digitally enhanced content. Hold camera here 💌





Geometric

Video contains digitally enhanced content. Hold camera here ▼



A geometric pattern is linear, consisting of geometric figures, such as triangles, rectangles, circles and squares. Geometric patterns are found in many places, including art and architecture, and they tend to be symmetrical. This creates a very clean, simple and sophisticated look.





Natural Stone | Quartzite 20/20 • 27/20 • 27/27 Mil | Gray Bead



100 miles ----- 10





Video contains digitally enhanced content. Hold camera here ▼





**Caribbean Gold Speckle Borderless** 20/20 • 27/20 • 27/27 Mil | White Bead





Video contains digitally enhanced content. Hold camera here ▼





Contemporary design is rooted in the moment as in this moment, the here and now. Smooth flowing profiles instead of ornamentation. A strong emphasis on line and form — two essentials of good design — gives contemporary style its energy.


Conemony,



Sunburst | Azure Mosaic 20/20 • 27/20 • 27/27 Mil | Gray Bead








Video contains digitally enhanced content. Hold camera here ▼





Video contains digitally enhanced content. Hold camera here ▼






Silver Antigua Borderless 27/27 | Gray Bead

Video contains digitally enhanced content Hold camera here 💌







LINH

**Oyster Gray Borderless** 27/27 | *Lt. Blue Bead* 





Video contains digitally enhanced content. Hold camera here ▼



THE HILL HILL



Black Slate Borderless 27/27 Mil | Black Bead

28



CHINE IS






Video contains digitally enhanced content. Hold camera here ▼

Video contains digitally enhanced content. Hold camera here 💌





#### Silver Basalt Borderless 27/27 Mil | Black Bead





A stunning makeover is as simple as replacing your interior pool finish and adding a new entry system. It's very affordable and usually just takes a day or two to complete. Choose from our many beautiful options and enjoy your remodeled, revitalized new pool!



**BEFORE** 







#### **NEW ENTRY SYSTEM OPPORTUNITIES**

Refurbishing your pool's interior? There's no better time to enhance your swimming experience with a new bench, step, sun deck, cove, or other entrance system! Choose from our many options of built-in stairs, Tread-Loc<sup>®</sup> Steps, or design your own!

#### **INTERIOR POOL FINISHES & WATER COLOR GUIDE**

#### Aqua

#### Medium





20/20 • 27/20 • 27/27 mil

20/20 • 27/20 • 27/27 mil

#### **INTERIOR POOL FINISHES & WATER COLOR GUIDE**

#### Dark




Silver Basalt Borderless 27/27 mil Due to the nature of the material, and various pool angles, it is improbable that floor tiles or pattern repeats will align. This Water Color Guide is designed to give you an indication of the waters hue based on the interior finish you desire. However, the hue is subjective due to natural sunlight and the surrounding landscape which will affect the water color. Consult your dealer to choose the interior pool finish that will give you the results you are looking for.

## Borderless & Impressions

**BORDERLESS PATTERNS:** No interest in a tile design? No problem! Your floor pattern can extend all the way up the sidewall. **The choice is yours!** 

**IMPRESSIONS - 27 MIL:** For your pool entry system, we offer "Impressions," a textured slip-resistant print design built for added comfort and safety to this high-traffic area.\*



\*Impressions material hue may vary slightly in appearance.

#### **BORDERLESS PATTERNS & IMPRESSIONS**

#### Medium



Silver Basalt 27/27 mil

**Indigo Arctic** 20/20 • 27/20 • 27/27 mil **Brilliant Bahama** 20/20 • 27/20 • 27/27 mil

Black Slate 27/27 mil Gray Granite 27/27 mil Sea Stone Marble 27/27 mil

35



#### WARRANTIES

Our interior pool finishes carry 20 years of prorated coverage with the first 5 years covered in full. More comprehensive coverage is available to you through our Liner Guard Warranty. Ask your dealer for details.

#### SAFETY

Your pool can give you, your family and guests many years of fun and relaxation. Take the responsibility for safety.

Any recreational activity that involves water poses a risk of personal injury. Swimming in an inground pool is no exception. Your awareness and understanding of safety practices and rules pertaining to the use of inground pools can reduce the risk of serious injury.

Read the Pool & Hot Tub Alliance's excellent brochure, "The Sensible Way To Enjoy Your Inground Pool", to learn how to avoid swimming related accidents.

Don't allow diving or jumping in your pool. Remember, alcohol consumption and swimming do not mix. Carefully supervise all the swimmers in your pool, especially small children. They're your responsibility. Always secure your pool from unsupervised and unauthorized use. Make sure signs, stickers and labels are posted and clearly visible and that rescue devices, such as life rings or ropes are nearby.

Swimmers using your pool are your responsibility. Visit http://imperialpools. com/pool-safety-program for understanding of safety practices and rules pertaining to the use of inground pools.



33 Wade Rd. Latham, New York 12110 www.imperialpools.com





